

RADICO KHAITAN LIMITED

December 9, 2015

BSE Code: 532497 NSE Code: RADICO Reuters Code: RADC.NS Bloomberg Code: RDCK:IN

Radico Khaitan Ltd (RKL) is one of the major players in the Indian spirits industry. The company manufactures different forms of liquor viz. – whisky, gin, vodka, rum and brandy. In FY15, it sold 19.4 million cases of Indian made foreign liquor (IMFL) commanding a volume share of ~10%. During the fiscal, IMFL contributed 72% to the total revenues. RKL has four millionaire brands in its portfolio. Some of the prominent brands are – 8PM, After Dark, Magic Moments, etc.

Key Developments



Focus on premium products:

In the IMFL business, more than 20% of the company's volumes come from prestige and above products. The share of prestige and above (premium) brands in the overall volume mix has risen from 7.9% in FY09 to 20.7% in FY15. These premium brands have reported a volume CAGR of ~17.5% over the last five years. During the same period, the company launched four premium brands across the product categories (whisky, brandy, vodka).



Products launched by the company:

RKL has been expanding its product basket with continued product launches. In the year 1998, it launched its first whisky brand – 8 PM. The company sold one million cases within the first year of its launch. In 2005, company launched its first premium vodka brand 'Magic Moments'. Thereafter, the company enriched its premium product portfolio with brands like Morpheus, After Dark etc.In June 2015, it launched a ready to drink (RTD) namely 'Magic Moments Electra' on a test marketing basis in the states of UP, Haryana, Delhi and West Bengal.



International presence of RKL:

The company exports its products to around 20 countries worldwide. The company has foothold across both developed markets such as the US and Europe coupled with the developing economies in Africa and Middle East.

Market Data	
CMP (Rs.)	101
Face Value	2
52 week H/L (Rs.)	131/79
Adj. all time High (Rs.)	131
Decline from 52WH (%)	22.6
Rise from 52WL (%)	28.3
Beta	0.5
Mkt. Cap (Rs.Cr)	1,348
Enterprise Value(Rs. Cr)	2,051

Fiscal Year Ended			
	FY13	FY14	FY15
Net Sales (Rs.cr)	1,258	1,452	1,488
Net Profit (Rs.cr)	77	71	68
Share Capital (Rs.Cr)	27	27	27
EPS (Rs.)	5.8	5.4	5.1
P/E (x)	22.3	27.1	17.5
P/BV (x)	2.4	2.5	1.4
ROE (%)	11.1	9.4	8.4

Shareholding Pattern	Sep15	Jun15	Diff.
Promoters	40.5	40.5	0.0
DII	13.3	11.1	2.2
FII	21.1	18.5	2.6
Others	25.1	29.9	(4.8)



Radico Khaitan Limited (RKL) is an India based manufacturer of different types of liquor viz. – whsiky, rum, gin, vodka, etc.It has presence in over 60 countries overseas.

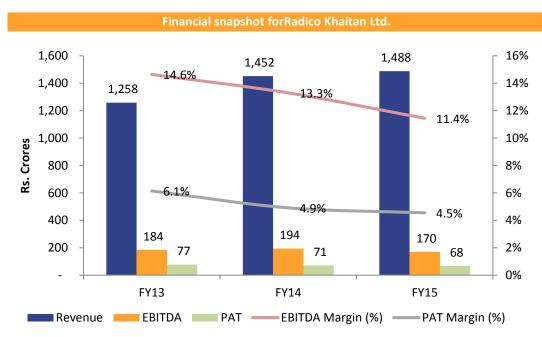
Radico Khaitan Ltd. - Overview

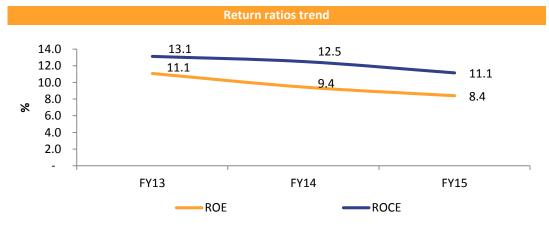
Radico Khaitan Ltd (RKL) is one of the leading players in the Indian spirits industry. In FY15, it sold 19.4 million cases of IMFL which gives it a volume share of nearly 10%. During the fiscal, IMFL contributed 72% to the total revenues.

The company has four millionaire brands (sell more than 1 million cases per annum) in its portfolio namely 8 PM Whisky, Magic Moments Vodka, Contessa Rum and Old Admiral Brandy. Further, RKL is one of the major providers of branded IMFL to the Canteen Stores Department (CSD). It has 18 products registered with the CSD across categories.

Besides IMFL, the company also sells country liquor and bulk spirits. Apart from the liquor business, the company's PET division produces a wide range of PET bottles and jars which caters to industries like Pharma, Cosmetics, Home and Personal care etc.

The company has a total installed capacity of 150 million litres with three distilleries in Rampur (Uttar Pradesh) and one in Aurangabad (Maharashtra). It currently owns five bottling units and 28 other contract units throughout the country.







RKL has continuously driven product innovation and has succeeded in introducing various successful brands over the years.

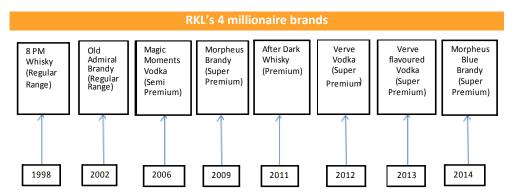
The share of premium brands in the volume mix has risen to around 21% in FY15.

RKL is selling its products through over 45,000 retail outlets and around 5,000 on premise outlets.

For the quarter ended Q2FY16, SEL's consolidated PAT grew by 25% YoY to Rs. 19 Crores in Q2FY15.

Product Mix of Radico

RKL has carried out many major brand launches. 8 PM was the first brand launched in 1998. It was a major takeoff as the company sold one million cases within the first year of its launch. In 2005, company launched its first premium brand 'Magic Moments' which saw great accomplishment (now the major operator in the premium vodka segment). Thereafter, the company enriched its premium product portfolio with brands like Morpheus (currently, prominent player in super premium brandy category), After Dark etc. Interestingly, Hrithik Roshan is the brand ambassador of Magic Moments brand. These premium brands have reported a CAGR of ~17.5% over the last five years.



Increasing pie of premium brands

In IMFL business, more than 20% of the company's volumes come from prestige and above products. The share of premium brands in the overall volume mix has risen from 14.6% in FY12 to 20.7% in FY15. Over the past five years, the company has launched four premium brands across the product categories (whisky, brandy, vodka) to capture the growing segment. Besides, state governments have consistently been increasing excise duties (it rose from 42.3% in FY12 to 53.7% of gross sales in FY15) on liquor, leaving no option for IMFL firms but to focus on premium brands to drive profitability.

Recently, RKL has launched Electra, a ready to drink vodka based beverage in some markets of North India.

Distribution network of the company

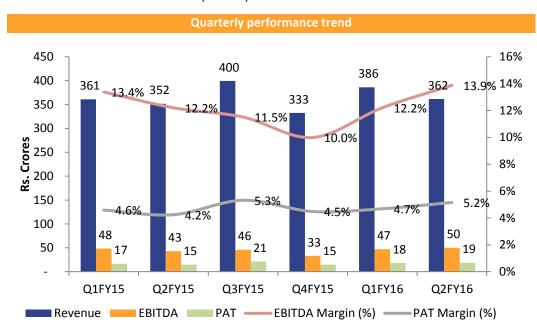
RKL has a wide distribution network spanning across India. Currently, RKL owns five bottling units and 28 other contract units throughout the country. Further, it operates through over 400 wholesalers who in turn sell to 45,000 retail outlets and over 5,000 on premise outlets. Thus, distribution network covers almost 90% of retail outlets. Besides, nearly 300 employees are managing four zones.

Q2FY16 performance

For the quarter ended Sep'15, net sales of the company stood at Rs. 362 crores registering a growth of ~3% over the corresponding quarter last year. This growth was mainly driven by 8.5% volume growth witnessed in Prestige and above brands. Their contribution to the IMFL volumes has risen from 21.2% in Q2FY15 to 24.7% in Q2FY16. However, the overall IMFL volumes declined by 7.2%. On the operational front, the company reported EBITDA margin expansion of 170 bps YoY to 13.9%. Net profit for Q2FY16 grew by 25% YoY to Rs. 19 crores owing to the lower interest cost down by 8.4% to Rs. 21 crores.



Likewise in H1FY16, net sales of the company stood at Rs. 748 crores registering a growth of ~5% over the corresponding period last year. The company witnessed 8.6% volume growth in Premium brands. Their contribution to the IMFL volumes rose from 21% in H1FY15 to 25% in H1FY16. During the period under review, EBITDA & PAT grew by 6.7% & 16.8% YoY to Rs. 97 crores & Rs. 37 crores respectively.





Balance Sheet

(Rs.Cr)	FY13	FY14	FY15
Share Capital	27	27	27
Reserve and surplus	702	754	803
Net Worth	729	781	830
Total Debt	719	829	738
Other non-current liabilities	63	76	78
Total Equity & Liabilities	1,511	1,686	1,646
Total Equity & Liabilities Fixed Assets	1,511 535	1,686 579	1,646 574
		<u> </u>	•
Fixed Assets	535	579	574
Fixed Assets Investments	535	579	574 98

Profit & Loss Account

(Rs.Cr)	FY13	FY14	FY15
Net Sales	1,258	1,452	1,488
Expenses	1,074	1,258	1,318
EBITDA	184	194	170
Other Income	30	36	45
Depreciation	35	39	38
EBIT	179	191	177
Interest	70	85	90
Profit Before Tax	109	106	87
Tax	32	35	19
Net Profit	77	71	68

Cash Flow

Y/E (Rs. Cr)	FY13	FY14	FY15
Net profit/loss before tax& extraordinary items	109	106	87
Net cashflow from operating activities	(66)	137	251
Net cash used in investing activities	46	(141)	(83)
Net cash used from financing activities	15	3	(173)
Net inc/dec in cash and cash equivalents	(5)	(1)	(5)

Key Ratios

	FY13	FY14	FY15
EBITDA Margin (%)	14.6	13.3	11.4
EBIT Margin (%)	14.3	13.2	11.9
NPM (%)	6.1	4.9	4.5
ROCE (%)	13.1	12.5	11.1
ROE (%)	11.1	9.4	8.4
EPS (Rs.)	5.8	5.4	5.1
P/E (x)	22.3	27.1	17.5
BVPS(Rs.)	54.8	58.7	62.3
P/BVPS (x)	2.4	2.5	1.4
EV/EBITDA (x)	13.2	14.3	11.4

Financial performance snapshot

Net sales of the company stood at Rs. 1,488 Crores in FY15, a growth of 2.5% as compared to Rs. 1,452 Crores in FY14. The company witnessed 8.8% YoY volume growth in its Prestige and above category brands during FY15. Contrary to the increase in net sales, the company's EBITDA de-grew by 12.2% YoY to Rs. 170 Crores from Rs. 194 Crores in FY14. The operating costs rose 4.8% YoY to Rs. 1,318 Crores from Rs. 1,258 Crores during the said period. The EBITDA margin fell by 185 bps to 11.4% from 13.3% in FY14. The net profit declined by 5.1% to Rs. 68 Crores in FY15 from Rs. 71 Crores in FY14. The NPM margin also fell by 36 bps to 4.5% from 4.9% during the year.





Indbank Merchant Banking Services Ltd.
I Floor, Khiviraj Complex I,
No.480, Anna Salai, Nandanam, Chennai 600035
Telephone No: 044 – 24313094 - 97
Fax No: 044 – 24313093

www.indbankonline.com

Disclaimer

@ All Rights Reserved

This report and Information contained in this report is solely for information purpose and may not be used as an offer document or solicitation of offer to buy or sell or subscribe for securities or other financial instruments. The investment as mentioned and opinions expressed in this report may not be suitable for all investors. In rendering this information, we assumed and relied upon, without independent verification, the accuracy and completeness of all information that was publicly available to us. The information has been obtained from the sources that we believe to be reliable as to the accuracy or completeness. While every effort is made to ensure the accuracy and completeness of information contained, Indbank Limited and its affiliates take no guarantee and assume no liability for any errors or omissions of the information. This information is given in good faith and we make no representations or warranties, express or implied as to the accuracy or completeness of the information. No one can use the information as the basis for any claim, demand or cause of action.

Indbank and its affiliates shall not be liable for any direct or indirect losses or damage of any kind arising from the use thereof. Opinion expressed is our current opinion as of the date appearing in this report only and are subject to change without any notice.

Recipients of this report must make their own investment decisions, based on their own investment objectives, financial positions and needs of the specific recipient. The recipient should independently evaluate the investment risks and should make such investigations as it deems necessary to arrive at an independent evaluation of an investment in the securities of companies referred to in this document and should consult their advisors to determine the merits and risks of such investment.

The report and information contained herein is strictly confidential and meant solely for the selected recipient and is not meant for public distribution. This document should not be altered in any way, transmitted to, copied or distributed, in part or in whole, to any other person or to the media or reproduced, duplicated or sold in any form.

indbank@indbankonline.com

1 044 – 24313094 - 97